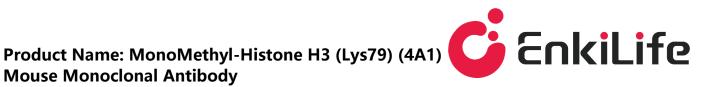
Mouse Monoclonal Antibody

Catalog #: AMM03580



Summary

MonoMethyl-Histone H3 (Lys79) (4A1) Mouse Monoclonal Antibody **Production Name**

Description Primary antibody

Host Mouse **Application** WB

Reactivity Human, Mouse, Rat

Performance

Conjugation Unconjugated Modification Methylated

Isotype lgG1

Clonality Monoclonal Antibody

Form Liquid

Store at 4°C short term. Aliquot and store at -20°C long term. Avoid freeze/thaw Storage

cycles.

Buffer Liquid in PBS containing 50% glycerol, 0.5% BSA and 0.02% sodium azide, pH 7.3.

Purification Affinity Purified

Immunogen

Gene Name H3C1

Alternative Names H3K79me; H3 histone; HIST1H3A; Histone cluster 1; H3a

Gene ID 8350 SwissProt ID P68431

Application

Dilution Ratio WB: 1/500-1/1000

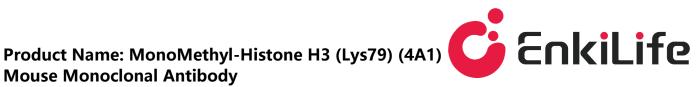
Molecular Weight Calculated MW: 15 kDa; Observed MW: 15 kDa

Background

Web: https://www.enkilife.com E-mail: order@enkilife.com techsupport@enkilife.com Tel: 0086-27-87002838



Catalog #: AMM03580




H3 Core component of nucleosome. Nucleosomes wrap and compact DNA into chromatin, limiting DNA accessibility to the cellular machineries which require DNA as a template. Histones thereby play a central role in transcription regulation, DNA repair, DNA replication and chromosomal stability.


Research Area

Epigenetics and Nuclear Signaling

Image Data



Western blot analysis of MonoMethyl-Histone H3 (Lys79) in Hela lysates using MonoMethyl-Histone H3 (Lys79) (4A1) antibody.



Western blot analysis of MonoMethyl-Histone H3 (Lys79) (4A1) in Raw264.7, Ramos, Raji, A549 lysates using MonoMethyl-Histone H3 (Lys79) (4A1) antibody.

Note

For research use only.

Web: https://www.enkilife.com E-mail: order@enkilife.com techsupport@enkilife.com Tel: 0086-27-87002838