Product Name: THAP4 Rabbit Polyclonal Antibody

Catalog #: APRab18872



Summary

Production Name THAP4 Rabbit Polyclonal Antibody

Description Rabbit Polyclonal Antibody

Host Rabbit
Application WB,ELISA

Reactivity Human, Mouse, Rat, Monkey

Performance

ConjugationUnconjugatedModificationUnmodified

Isotype IgG

ClonalityPolyclonalFormLiquid

Store at 4°C short term. Aliquot and store at -20°C long term. Avoid freeze/thaw

cycles.

Buffer Liquid in PBS containing 50% glycerol, 0.5% BSA and 0.02% New type preservative N.

Purification Affinity purification

Immunogen

Storage

Gene Name THAP4

Alternative Names THAP4; CGI-36; PP238; THAP domain-containing protein 4

Gene ID 51078.0

Q8WY91.The antiserum was produced against synthesized peptide derived from

human THAP4. AA range:341-390

Application

SwissProt ID

Dilution Ratio WB 1:500 - 1:2000. ELISA: 1:40000...

Molecular Weight 63kD

Background

Product Name: THAP4 Rabbit Polyclonal Antibody

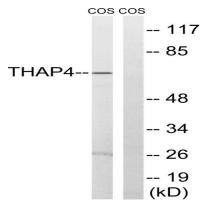
Catalog #: APRab18872



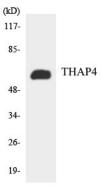
PTM:Phosphorylated upon DNA damage, probably by ATM or ATR., similarity:Contains 1 THAP-type zinc finger., PTM:Phosphorylated upon DNA damage, probably by ATM or ATR., similarity:Contains 1 THAP-type zinc finger.,

Research Area


Image Data



Western blot analysis of lysates from COS7 cells, using THAP4 Antibody. The lane on the right is blocked with the synthesized peptide.



Western blot analysis of the lysates from HT-29 cells using THAP4 antibody.



Western Blot analysis of various cells using THAP4 Polyclonal Antibody

Product Name: THAP4 Rabbit Polyclonal Antibody

Catalog #: APRab18872



Note

For research use only.