Product Name: Olfactory receptor 7A10 Rabbit

Polyclonal Antibody Catalog #: APRab15317



Summary

Production Name Olfactory receptor 7A10 Rabbit Polyclonal Antibody

Description Rabbit Polyclonal Antibody

HostRabbitApplicationWB,ELISA

Reactivity Human, Monkey

Performance

ConjugationUnconjugatedModificationUnmodified

Isotype IgG

Clonality Polyclonal Form Liquid

Store at 4°C short term. Aliquot and store at -20°C long term. Avoid freeze/thaw $\bf Storage$

cycles.

Buffer Liquid in PBS containing 50% glycerol, 0.5% BSA and 0.02% New type preservative N.

Purification Affinity purification

Immunogen

Gene Name OR7A10

Alternative Names OR7A10; Olfactory receptor 7A10; OST027; Olfactory receptor OR19-18

Gene ID 390892.0

O76100.The antiserum was produced against synthesized peptide derived from human SwissProt ID

OR7A10. AA range:260-309

Application

Dilution Ratio WB 1:500 - 1:2000. ELISA: 1:10000. Not yet tested in other applications.

Molecular Weight 34kD

Web: https://www.enkilife.com E-mail: order@enkilife.com techsupport@enkilife.com Tel: 0086-27-87002838

Product Name: Olfactory receptor 7A10 Rabbit

Polyclonal Antibody Catalog #: APRab15317



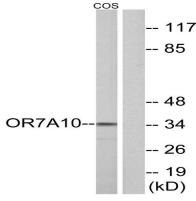
Background

Olfactory receptors interact with odorant molecules in the nose, to initiate a neuronal response that triggers the perception of a smell. The olfactory receptor proteins are members of a large family of G-protein-coupled receptors (GPCR) arising from single coding-exon genes. Olfactory receptors share a 7-transmembrane domain structure with many neurotransmitter and hormone receptors and are responsible for the recognition and G protein-mediated transduction of odorant signals. The olfactory receptor gene family is the largest in the genome. The nomenclature assigned to the olfactory receptor genes and proteins for this organism is independent of other organisms. [provided by RefSeq, Jul 2008], function:Odorant receptor .,similarity:Belongs to the G-protein coupled receptor 1 family.,

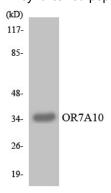
Research Area

Olfactory transduction;

Image Data



Western blot analysis of lysates from COS7 cells, using OR7A10 Antibody. The lane on the right is blocked with the synthesized peptide.




Western blot analysis of the lysates from HepG2 cells using OR7A10 antibody.

Web: https://www.enkilife.com E-mail: order@enkilife.com techsupport@enkilife.com Tel: 0086-27-87002838

Product Name: Olfactory receptor 7A10 Rabbit

Polyclonal Antibody Catalog #: APRab15317





Western Blot analysis of various cells using Olfactory receptor 7A10 Polyclonal Antibody

Note

For research use only.