

## Summary

Olfactory receptor 6Q1 Rabbit Polyclonal Antibody
Rabbit Polyclonal Antibody
Rabbit
WB,ELISA
Human,Rat,Mouse

### Performance

Conjugation	Unconjugated
Modification	Unmodified
lsotype	IgG
Clonality	Polyclonal
Form	Liquid
Storage	Store at 4°C short term. Aliquot and store at -20°C long term. Avoid freeze/thaw
	cycles.
Buffer	Liquid in PBS containing 50% glycerol, 0.5% BSA and 0.02% New type preservative N.
Purification	Affinity purification

### Immunogen

Gene Name	OR6Q1
Alternative Names	OR6Q1; Olfactory receptor 6Q1; Olfactory receptor OR11-226
Gene ID	219952.0
SwissProt ID	Q8NGQ2.The antiserum was produced against synthesized peptide derived from
	human OR6Q1. AA range:23-72

# Application

Dilution Ratio	WB 1:500 - 1:2000. ELISA: 1:20000. Not yet tested in other applications.
Molecular Weight	36kD

#### Background

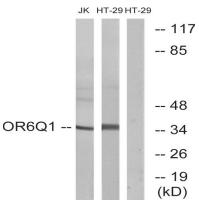
Olfactory receptors interact with odorant molecules in the nose, to initiate a neuronal response that triggers the perception of a smell. The olfactory receptor proteins are members of a large family of G-protein-coupled receptors (GPCR) arising from single coding-exon genes. Olfactory receptors share a 7-transmembrane domain structure with many neurotransmitter and hormone receptors and are responsible for the recognition and G protein-mediated transduction of odorant signals. The olfactory receptor gene family is the largest in the genome. The nomenclature assigned to the olfactory receptor genes and proteins for this organism is independent of other organisms. This olfactory receptor gene is a segregating pseudogene, where some individuals have an allele that encodes a functional olfactory receptor, while other individuals have an allele encoding afunction:Odorant receptor .,polymorphism:A single nucleotide deletion at position Leu-229 in the gene coding for this protein is responsible for functional diversity thus producing a pseudogene. The deletion is more frequent in African-Americans than in non-Africans.,similarity:Belongs to the G-protein coupled receptor 1 family.,

EnkiLife

### **Research Area**

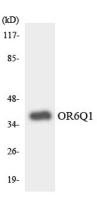
Olfactory transduction;

### Image Data




Western blot analysis of lysates from Jurkat and HT-29 cells, using OR6Q1 Antibody. The lane on the right is blocked with the synthesized peptide.

Product Name: Olfactory receptor 6Q1 Rabbit Polyclonal **Control Control Contro** 



#### Western blot analysis of the lysates from HT-29 cells using OR6Q1 antibody.



Western Blot analysis of Jurkat cells using Olfactory receptor 6Q1 Polyclonal Antibody diluted at 1: 1000

#### Note

For research use only.