

Summary

Production Name	Arrdc1 Rabbit Polyclonal Antibody
Description	Rabbit Polyclonal Antibody
Host	Rabbit
Application	WB,ELISA
Reactivity	Human,Mouse,Rat

Performance

Conjugation	Unconjugated
Modification	Unmodified
lsotype	lgG
Clonality	Polyclonal
Form	Liquid
Storage	Store at 4°C short term. Aliquot and store at -20°C long term. Avoid freeze/thaw
	cycles.
Buffer	Liquid in PBS containing 50% glycerol, 0.5% BSA and 0.02% New type preservative N.
Purification	Affinity purification

Immunogen

Gene Name	ARRDC1
Alternative Names	ARRDC1; Arrestin domain-containing protein 1
Gene ID	92714.0
SwissProt ID	Q8N5I2.The antiserum was produced against synthesized peptide derived from human
	ARRD1. AA range:167-216

Application

Dilution Ratio	WB 1:500-2000 ELISA 1:5000-20000 Not yet tested in other applications.
Molecular Weight	48kD

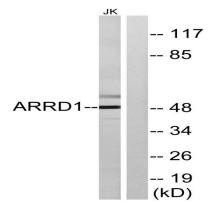
Background



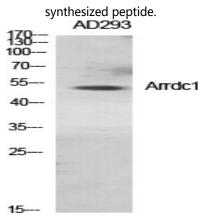
similarity:Belongs to the arrestin family., similarity:Belongs to the arrestin family.,

Research Area


Image Data



Western blot analysis of lysates from Jurkat cells, using ARRD1 Antibody. The lane on the right is blocked with the



Western Blot analysis of various cells using Arrdc1 Polyclonal Antibody diluted at 1: 1000







Note

For research use only.