Product Name: AARSD1 Rabbit Polyclonal Antibody

Catalog #: APRab06380



Summary

Production Name AARSD1 Rabbit Polyclonal Antibody

Description Rabbit Polyclonal Antibody

Host Rabbit
Application WB,ELISA

Reactivity Human, Mouse, Rat

Performance

ConjugationUnconjugatedModificationUnmodified

Isotype IgG

Clonality Polyclonal Form Liquid

Store at 4°C short term. Aliquot and store at -20°C long term. Avoid freeze/thaw Storage

cycles.

Buffer Liquid in PBS containing 50% glycerol, 0.5% BSA and 0.02% New type preservative N.

Purification Affinity purification

Immunogen

Gene Name AARSD1

AARSD1; Alanyl-tRNA editing protein Aarsd1; Alanyl-tRNA synthetase domain-Alternative Names

containing protein 1

Gene ID 80755.0

Q9BTE6.The antiserum was produced against synthesized peptide derived from human **SwissProt ID**

AARSD1. AA range:141-190

Application

Dilution Ratio WB 1:500 - 1:2000. ELISA: 1:40000. Not yet tested in other applications.

Molecular Weight 45kD

Product Name: AARSD1 Rabbit Polyclonal Antibody

Catalog #: APRab06380

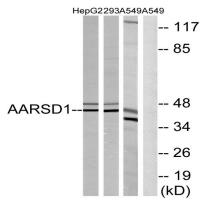


Background

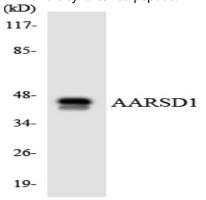
caution:The sequence shown here is derived from an Ensembl automatic analysis pipeline and should be considered as preliminary data.,similarity:Belongs to the class-II aminoacyl-tRNA synthetase family. AARSD1 subfamily.,caution:The sequence shown here is derived from an Ensembl automatic analysis pipeline and should be considered as preliminary data.,similarity:Belongs to the class-II aminoacyl-tRNA synthetase family. AARSD1 subfamily.,

Research Area

Image Data




Western blot analysis of lysates from A549, 293, and HepG2 cells, using AARSD1 Antibody. The lane on the right is blocked with the synthesized peptide.



Western blot analysis of the lysates from HUVECcells using AARSD1 antibody.

Product Name: AARSD1 Rabbit Polyclonal Antibody Catalog #: APRab06380

C EnkiLife



Western Blot analysis of various cells using AARSD1 Polyclonal Antibody

Note

For research use only.