Product Name: Thyroid Transcription Factor 1 Rabbit

Monoclonal Antibody Catalog #: AMRe04110



Summary

Production Name Thyroid Transcription Factor 1 Rabbit Monoclonal Antibody

Description Recombinant Rabbit Monoclonal antibody

Host Rabbit

Application WB,IHC-P,IP

Reactivity Human, Mouse, Rat

Performance

ConjugationUnconjugatedModificationUnmodified

Isotype IgG

Clonality Monoclonal Antibody

Form Liquid

Store at 4°C short term. Aliquot and store at -20°C long term. Avoid freeze/thaw Storage

cycles.

50mM Tris-Glycine(pH 7.4), 0.15M NaCl, 40% Glycerol, 0.01% Sodium azide and 0.05% **Buffer**

BSA

Purification Affinity Purified

Immunogen

Gene Name NKX2-1

NKX2-1; NKX2A; TITF1; Homeobox protein Nkx-2.1; Homeobox protein NK-2

homolog A; Thyroid nuclear factor 1; Thyroid transcription factor 1; TTF-1

 Gene ID
 7080

 SwissProt ID
 P43699

Application

Dilution Ratio WB: 1/500-1/1000 IHC: 1/50-1/100 IP: 1/20

Molecular Weight Calculated MW: 39 kDa; Observed MW: 39 kDa

Product Name: Thyroid Transcription Factor 1 Rabbit

Monoclonal Antibody Catalog #: AMRe04110



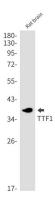
Background

This gene encodes a protein initially identified as a thyroid-specific transcription factor. The encoded protein binds to the thyroglobulin promoter and regulates the expression of thyroid-specific genes but has also been shown to regulate the expression of genes involved in morphogenesis. Mutations and deletions in this gene are associated with benign hereditary chorea, choreoathetosis, congenital hypothyroidism, and neonatal respiratory distress, and may be associated with thyroid cancer.

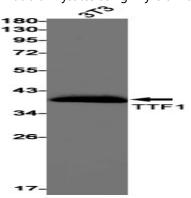
Research Area

Epigenetics and Nuclear Signaling

Image Data



Western blot analysis of TTF1 in rat brain lysates using Thyroid Transcription Factor 1 antibody.



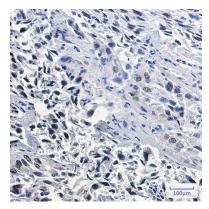
Western blot analysis of TTF1 in 3T3 lysates using TTF1 antibody.

Web: https://www.enkilife.com E-mail: order@enkilife.com techsupport@enkilife.com Tel: 0086-27-87002838

Product Name: Thyroid Transcription Factor 1 Rabbit

Monoclonal Antibody Catalog #: AMRe04110





Immunohistochemistry analysis of paraffin-embedded Human lung cancer using TTF1 antibody. High-pressure and temperature Sodium Citrate pH 6.0 was used for antigen retrieval.

Note

For research use only.

Web: https://www.enkilife.com E-mail: order@enkilife.com techsupport@enkilife.com Tel: 0086-27-87002838