## Product Name: Catalase Rabbit Monoclonal Antibody Catalog #: AMRe04060



## **Summary**

Production Name Catalase Rabbit Monoclonal Antibody

Description Recombinant Rabbit Monoclonal antibody

Host Rabbit
Application WB,IHC-P

**Reactivity** Human, Mouse, Rat

## **Performance**

ConjugationUnconjugatedModificationUnmodified

**Isotype** IgG

**Clonality** Monoclonal Antibody

Form Liquid

Store at 4°C short term. Aliquot and store at -20°C long term. Avoid freeze/thaw Storage

cycles.

50mM Tris-Glycine(pH 7.4), 0.15M NaCl, 40% Glycerol, 0.01% Sodium azide and 0.05% **Buffer** 

BSA

**Purification** Affinity Purified

### **Immunogen**

Gene Name CAT

Alternative Names Cas1; CAT; Catalase; Cs1

Gene ID 847

SwissProt ID P04040

## **Application**

**Dilution Ratio** WB: 1/500-1/1000 IHC: 1/50-1/100

Molecular Weight Calculated MW: 60 kDa; Observed MW: 60 kDa

## **Background**

## Product Name: Catalase Rabbit Monoclonal Antibody Catalog #: AMRe04060




Catalase catalyzes the conversion of hydrogen peroxide to water and oxygen. Research studies show that overexpression of this antioxidant enzyme increases the ability of pancreatic  $\beta$ -cells to scavenge reactive oxygen species (ROS), thereby protecting pancreatic  $\beta$ -cells from oxidative stress.

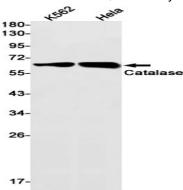
#### **Research Area**

Tags & Cell Markers

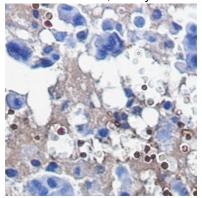
### **Image Data**



Western blot analysis of Catalase in mouse heart, rat heart lysates using Catalase antibody.



Western blot analysis of Catalase in K562, Hela lysates using Catalase antibody.



Immunohistochemistry analysis of paraffin-embedded Human breast cancer using Catalase antibody. High-pressure and

# Product Name: Catalase Rabbit Monoclonal Antibody Catalog #: AMRe04060



temperature Sodium Citrate pH 6.0 was used for antigen retrieval.

### Note

For research use only.

Web: https://www.enkilife.com E-mail: order@enkilife.com techsupport@enkilife.com Tel: 0086-27-87002838