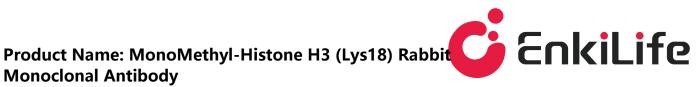
Monoclonal Antibody Catalog #: AMRe03281



Summary

MonoMethyl-Histone H3 (Lys18) Rabbit Monoclonal Antibody **Production Name**

Description Recombinant Rabbit Monoclonal antibody

Rabbit Host **Application** WB

Reactivity Human, Mouse, Rat

Performance

Conjugation Unconjugated Modification Methylated

Isotype IgG

Clonality Monoclonal Antibody

Form Liquid

Store at 4°C short term. Aliquot and store at -20°C long term. Avoid freeze/thaw Storage

cycles.

50mM Tris-Glycine(pH 7.4), 0.15M NaCl, 40% Glycerol, 0.01% Sodium azide and 0.05% Buffer

BSA

Purification Affinity Purified

Immunogen

Gene Name H3C1

H3K18me; H3/j; H3C1; H3C2; H3C3; H3C4; H3C6; H3C7; H3C8; H3FJ; H3C10; H3C11; **Alternative Names**

HIST1H3J

Gene ID 8350 SwissProt ID P68431

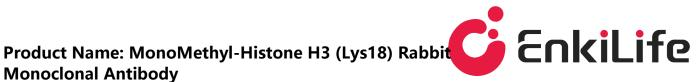
Application

Dilution Ratio WB: 1/500-1/1000

Molecular Weight Calculated MW: 15 kDa; Observed MW: 15 kDa

Web: https://www.enkilife.com E-mail: order@enkilife.com techsupport@enkilife.com Tel: 0086-27-87002838

Monoclonal Antibody Catalog #: AMRe03281



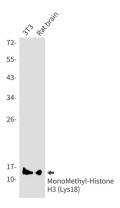
Background

H3 Core component of nucleosome. Nucleosomes wrap and compact DNA into chromatin, limiting DNA accessibility to the cellular machineries which require DNA as a template. Histones thereby play a central role in transcription regulation, DNA repair, DNA replication and chromosomal stability.

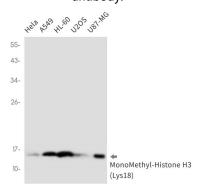
Research Area

Epigenetics and Nuclear Signaling

Image Data



Western blot analysis of MonoMethyl-Histone H3 (Lys18) in 3T3, rat brain lysates using MonoMethyl-Histone H3 (Lys18) antibody.



Western blot analysis of MonoMethyl-Histone H3 (Lys18) in Hela, A549, HL-60, U2OS, U87-MG lysates using MonoMethyl-Histone H3 (Lys18) antibody.

Note

For research use only.