Product Name: Phospho-EGFR (Tyr1173) Rabbit

Monoclonal Antibody Catalog #: AMRe02847



Summary

Production Name Phospho-EGFR (Tyr1173) Rabbit Monoclonal Antibody

Description Recombinant Rabbit Monoclonal antibody

Host Rabbit

Application WB,IHC-F,IHC-P,ICC/IF,IP

Reactivity Human

Performance

ConjugationUnconjugatedModificationPhosphorylated

Isotype IgG

Clonality Monoclonal Antibody

Form Liquid

Store at 4°C short term. Aliquot and store at -20°C long term. Avoid freeze/thaw $\bf Storage$

cycles.

50mM Tris-Glycine(pH 7.4), 0.15M NaCl, 40% Glycerol, 0.01% Sodium azide and 0.05% **Buffer**

BSA

Purification Affinity Purified

Immunogen

Gene Name EGFR

EGFR; ERBB; ERBB1; HER1; Epidermal growth factor receptor; Proto-oncogene c-ErbB-1;

Alternative Names

Receptor tyrosine-protein kinase erbB-1

 Gene ID
 1956

 SwissProt ID
 P00533

Application

Dilution Ratio WB: 1/500-1/1000 IHC: 1/50-1/100 IF: 1/50-1/200 IP: 1/20

Molecular Weight Calculated MW: 134 kDa; Observed MW: 175 kDa

 Product Name: Phospho-EGFR (Tyr1173) Rabbit

Monoclonal Antibody Catalog #: AMRe02847




Background

EGFR is a receptor tyrosine kinase. Receptor for epidermal growth factor (EGF) and related growth factors including TGF-alpha, amphiregulin, betacellulin, heparin-binding EGF-like growth factor, GP30 and vaccinia virus growth factor. Is involved in the control of cell growth and differentiation. A single-pass transmembrane tyrosine kinase. Ligand binding to this receptor results in receptor dimerization, autophosphorylation (in trans), activation of various downstream signaling molecules and lysosomal degradation.

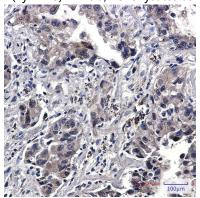
Research Area

Signal Transduction

Image Data



Western blot analysis of Phospho-EGFR (Tyr1173) in Hela, A549 lysates using Phospho-EGFR (Tyr1173) antibody.

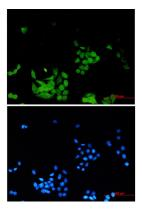


Immunohistochemistry analysis of paraffin-embedded Human lung cancer using EGFR (Phospho-Tyr1173) antibody. High-pressure and temperature Sodium Citrate pH 6.0 was used for antigen retrieval.

Product Name: Phospho-EGFR (Tyr1173) Rabbit

Monoclonal Antibody Catalog #: AMRe02847





Immunocytochemistry analysis of Phospho-EGFR (Tyr1173) (green) in Hela using Phospho-EGFR (Tyr1173) antibody,and DAPI(blue)

Note

For research use only.