# **Product Name: ORP150 Rabbit Monoclonal Antibody**

Catalog #: AMRe02376



# **Summary**

Production Name ORP150 Rabbit Monoclonal Antibody

Description Recombinant Rabbit Monoclonal antibody

**Host** Rabbit

**Application** WB,IHC-F,IHC-P,ICC/IF,IP

Reactivity Human

# **Performance**

ConjugationUnconjugatedModificationUnmodified

**Isotype** IgG

**Clonality** Monoclonal Antibody

Form Liquid

Store at 4°C short term. Aliquot and store at -20°C long term. Avoid freeze/thaw Storage

cycles.

50mM Tris-Glycine(pH 7.4), 0.15M NaCl, 40% Glycerol, 0.01% Sodium azide and 0.05% **Buffer** 

BSA

**Purification** Affinity Purified

### **Immunogen**

Gene Name HYOU1

Alternative Names Grp170; HSP12A; Hyou1; Orp150

 Gene ID
 10525

 SwissProt ID
 O9Y4L1

# **Application**

**Dilution Ratio** WB: 1/500-1/1000 IHC: 1/50-1/100 IF: 1/50-1/200 IP: 1/20

Molecular Weight Calculated MW: 111 kDa; Observed MW: 150 kDa

# **Background**

# Product Name: ORP150 Rabbit Monoclonal Antibody Catalog #: AMRe02376

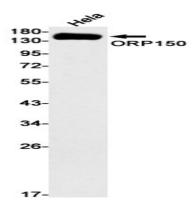
**C** EnkiLife

Has a pivotal role in cytoprotective cellular mechanisms triggered by oxygen deprivation. May play a role as a molecular chaperone and participate in protein folding.

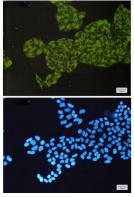
#### **Research Area**

Cardiovascular

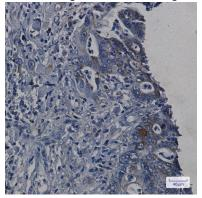
## **Image Data**



Western blot analysis of ORP150 in Hela lysates using ORP150 antibody.



Immunocytochemistry analysis of ORP150(green) in Hela using ORP150 antibody, and DAPI(blue)



Immunohistochemistry analysis of paraffin-embedded Human colon cancer using ORP150 antibody. High-pressure and temperature Sodium Citrate pH 6.0 was used for antigen retrieval.

# Product Name: ORP150 Rabbit Monoclonal Antibody

Catalog #: AMRe02376



### Note

For research use only.