Monoclonal Antibody Catalog #: AMM00734



Summary

Phospho-CaMKII (Thr287) (3G9) Mouse Monoclonal Antibody **Production Name**

Description Primary antibody

Host Mouse **Application** IHC-P

Reactivity Human, Rat, Mouse

Performance

Conjugation Unconjugated Modification Phosphorylated

Isotype lgG1

Clonality Monoclonal Antibody

Form Liquid

Store at 4°C short term. Aliquot and store at -20°C long term. Avoid freeze/thaw Storage

cycles.

Buffer Liquid in PBS containing 50% glycerol, 0.5% BSA and 0.02% sodium azide, pH 7.3.

Purification Affinity Purified

Immunogen

Gene Name CAMK2B/CAMK2D/CAMK2G

Alternative Names Calcium/calmodulin dependent protein kinase II; KCC2A

Gene ID 816/817/818

SwissProt ID Q13554/Q13555/Q13557

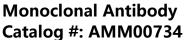
Application

Dilution Ratio IHC: 1/50-1/100

Molecular Weight

Background

Web: https://www.enkilife.com E-mail: order@enkilife.com techsupport@enkilife.com Tel: 0086-27-87002838



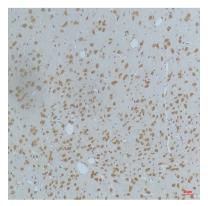


CaM-kinase II (CAMK2) is a prominent kinase in the central nervous system that may function in long-term potentiation and neurotransmitter release. Member of the NMDAR signaling complex in excitatory synapses it may regulate NMDARdependent potentiation of the AMPAR and synaptic plasticity.

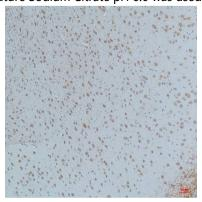
Research Area

Neuroscience

Image Data



Immunohistochemistry analysis of paraffin-embedded rat Brain Tissue using Phospho-CaMKII (Thr287) (3G9) antibody.Highpressure and temperature Sodium Citrate pH 6.0 was used for antigen retrieval.



Immunohistochemical analysis of paraffin-embedded Human tonsils using Phospho-CaMKII (Thr287) (3G9) antibody. Highpressure and temperature Sodium Citrate pH 6.0 was used for antigen retrieval.

Note

For research use only.

Web: https://www.enkilife.com E-mail: order@enkilife.com techsupport@enkilife.com Tel: 0086-27-87002838